2010-2011 GMT Reports for District (or Undistricted) District 41

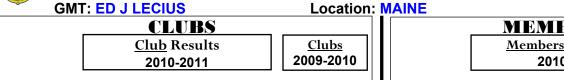
0 -10

-20

-30 -40

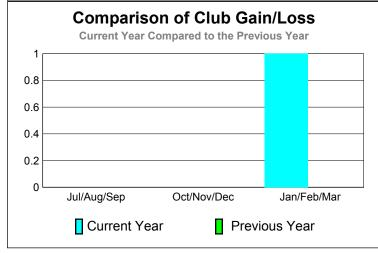
Jul/Aug/Sep

Current Year

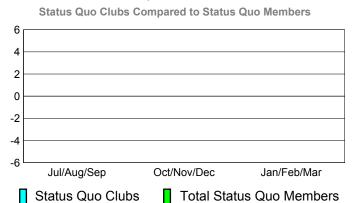


Month	New Club Goal	,	Actual Dropped <u>Clubs</u>	Gain/ Loss of <u>Clubs</u>	Gain/ Loss of <u>Clubs</u>
Jul/Aug/Sep	0	0	0	0	0
Oct/Nov/Dec	0	0	0	0	0
Jan/Feb/Mar	0	1	0	1	0
Totals	0	1	0	1	0

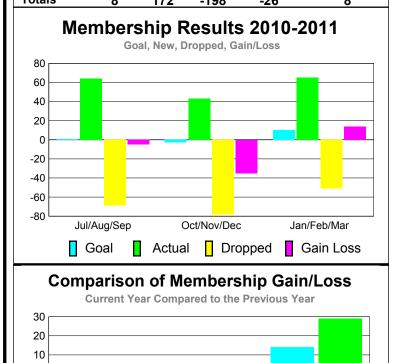
Club Results 2010-2011 Goal, New, Dropped, Gain/Loss 1 0.8 0.6 0.4 0.2 0 Jul/Aug/Sep Oct/Nov/Dec Jan/Feb/Mar Goal Actual Dropped Gain Loss



YTD Status Quo Clubs 2010-2011



GMT CA: 1 MEMBERSHIP **Membership** Results <u>Membership</u> 2010-2011 2009-2010 Actual Gain/ Net **Actual** Gain/ Memb New Dropped Loss of Loss of Month **Memb** Goal Memb Memb Memb Jul/Aug/Sep 64 -5 -11 1 -69 Oct/Nov/Dec -3 43 -78 -35 -10 Jan/Feb/Mar 10 65 -51 14 29 Totals 172 -198 -26 8



Gender Comparison 2010-2011

Oct/Nov/Dec

Jan/Feb/Mar

Previous Year

